## THE TOWER

## FLOOR THREE RESIDENCE B

Three Bedrooms Three Bathrooms Powder Room

## INTERIOR

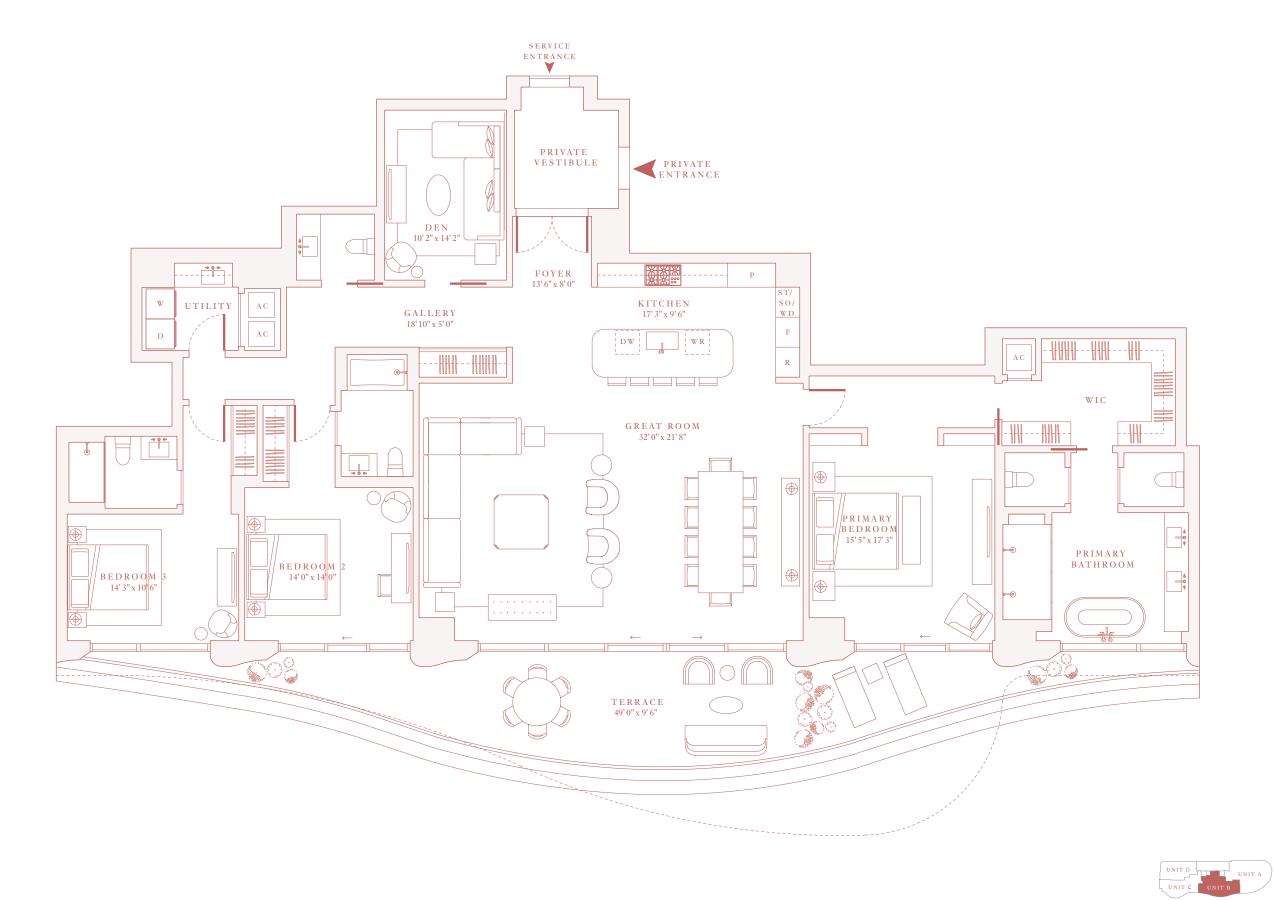
3,123 square feet 290 square meters

### EXTERIOR

478 square feet44 square meters

#### TOTAL

3,601 square feet 334 square meters 68'-7" linear feet of glass





Stated square footages and dimensions are measured to the exterior boundaries of the exterior boundaries of the exterior boundaries of the exterior and the centreline of interior demising walls and in fact vary from the square footage and dimensions that would be determined by using the description and definition of the "Unit" set forth in the Declaration (which generally only includes the interior airspace between the perimeter walls and excludes all interior structural components and other common elements). This method is generally used in sales materials and is provided to allow a prospective buyer to compare the Units with units in other conduminium projects that utilize the same method. For your reference, the area of the Unit, determined in accordance with these defined unit boundaries is described on Exhibit 3 to the Declaration. Measurements of rooms set forth on this floor plan are generally taken at the farthest points of each given room (as if the room were a perfect rectagle), without regard for any cutouts or variations. Accordingly, the area of the actual room will typically be smaller than the product obtained by multiplying the stated length and width. All dimensions are estimates which will vary with actual construction, and all floor plans, specifications and other development plans are subject to change and will not necessarily accurately reflect the final plans and specifications for the development.



OCEAN

0' 4' 8' 16'

## THE TOWER

#### FLOOR FOUR RESIDENCE A

Four Bedrooms Five Bathrooms Powder Room Staff Room

#### INTERIOR

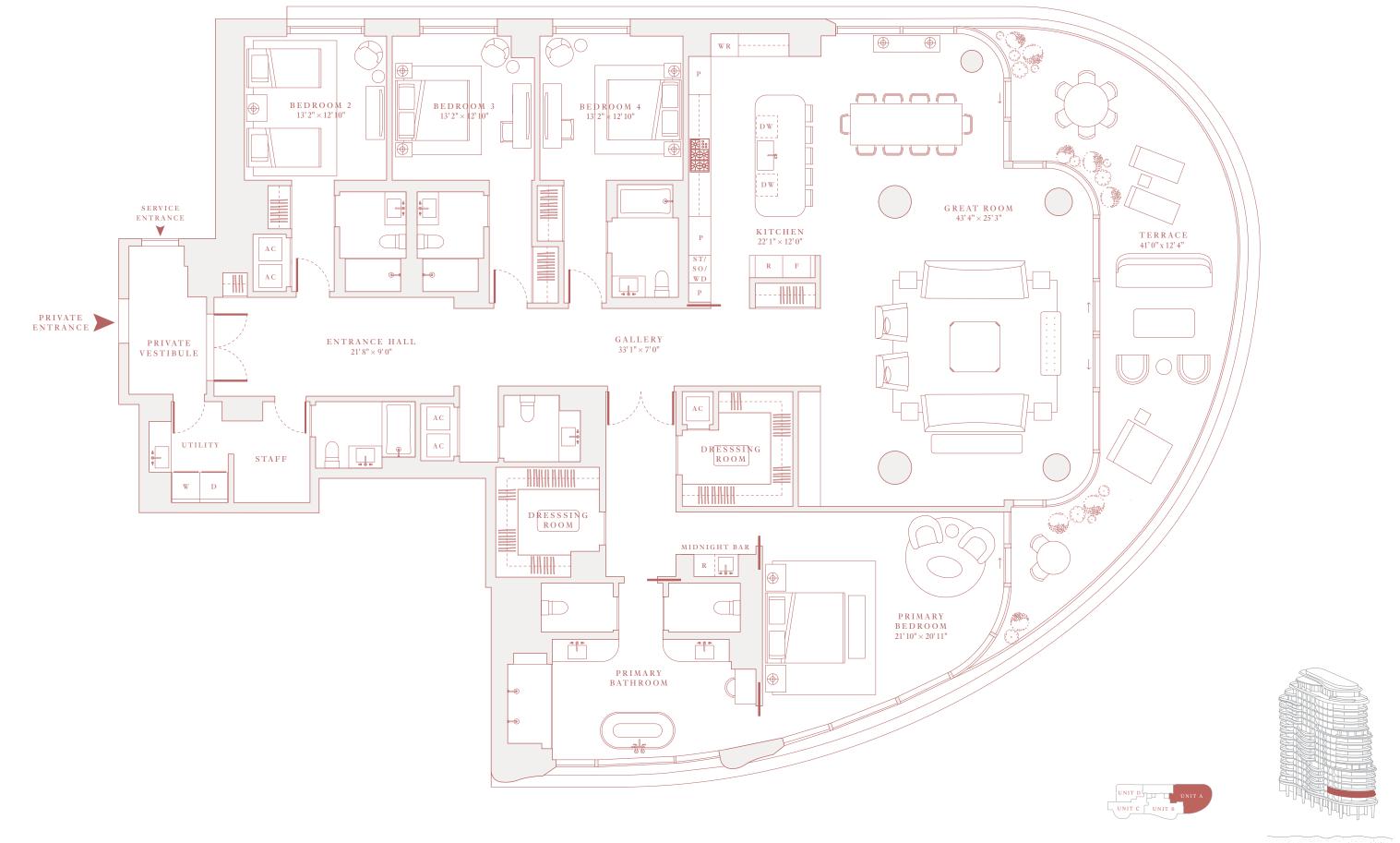
4,456 square feet 414 square meters

## EXTERIOR

623 square feet 58 square meters

### TOTAL

5,079 square feet 472 square meters 132'-8" linear feet of glass





Stated square footages and dimensions are measured to the exterior boundaries of the exterior walls and the centerline of interior demising walls and in fact vary from the square footage and dimensions that would be determined by using the description and definition of between the perimeter walls and excludes all interior structural components and other common elements). This method is generally used in sales materials and is provided to allow a prospective buyer to compare the Units with units in other condominium projects that u with these defined unit boundaries is described on Exhibit 30 to the Declaration. Measurements of rooms set forth on this floor plan are generally taken at the farthest points of each given room (as if the room were a perfect rectangle), without regard for any cutouts or vari obtained by multiplying the stated length and width. All dimensions are estimates which will vary with actual construction, and all floor plans, specifications and other development plans are subject to change and will not necessarily accurately reflect the final plans are subject to change and will not necessarily accurately reflect the final plans are subject to change and will not necessarily accurately reflect the final plans are subject to change and will not necessarily accurately reflect the final plans are subject to change and will not necessarily accurately reflect the final plans are subject to change and will not necessarily accurately reflect the final plans are subject to change and will not necessarily accurately reflect the final plans are subject to change and will not necessarily accurately reflect the final plans are subject to change and will not necessarily accurately reflect the final plans are subject to change and will not necessarily accurately reflect the final plans are subject to change and will not necessarily accurately reflect the final plans are subject to change and will not necessarily accurately reflect the final plane are and the acounter plane are and the accurately reflect th

OCEAN

Unit's set forth in the Declaration (which generally only includes the interior airspace the same method. For your reference, the area of the Unit, determined in accordance as. Accordingly, the area of the actual room will typically be smaller than the product pecifications for the development. 0' 4' 8' 16'

## THE TOWER

#### FLOOR SIX RESIDENCE C

Two Bedrooms Two Bathrooms Powder Room

## INTERIOR

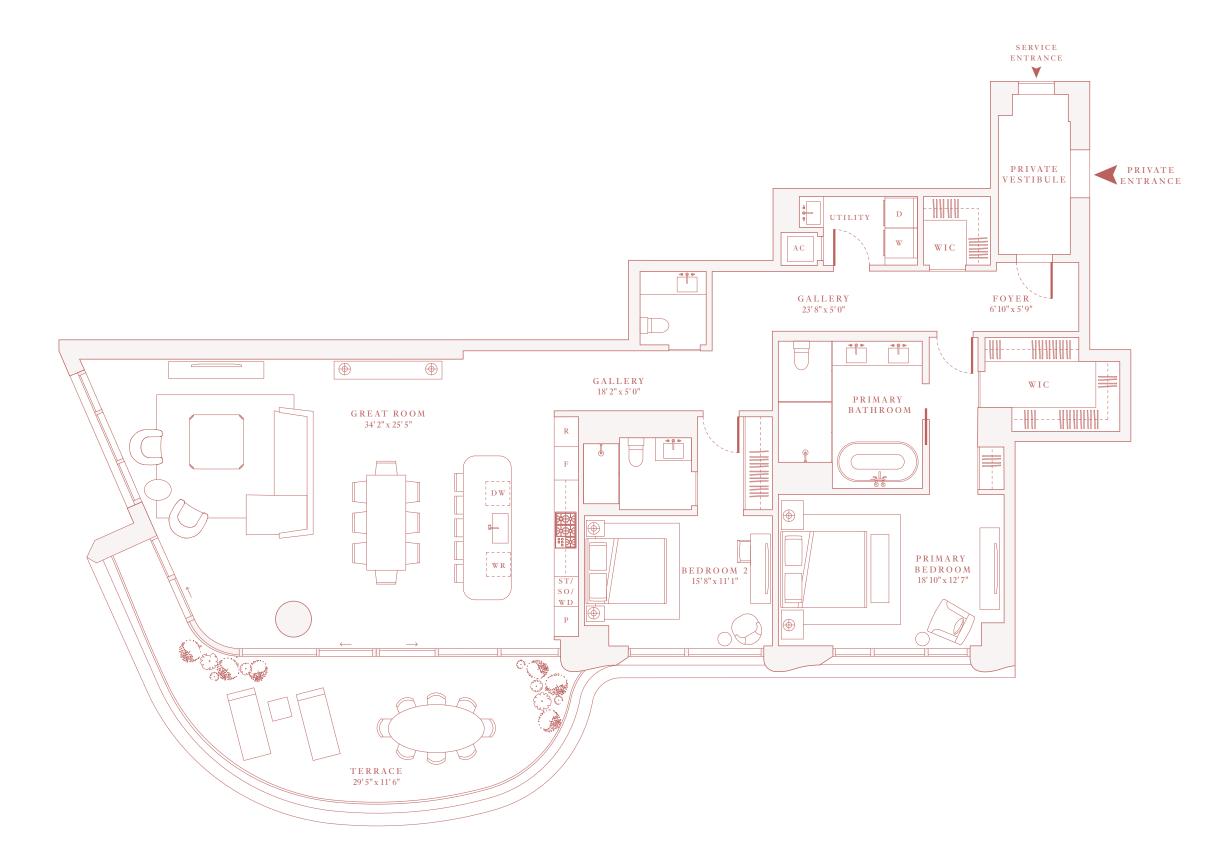
2,482 square feet 230 square meters

## EXTERIOR

395 square feet37 square meters

## TOTAL

2,877 square feet 267 square meters 63'-1" linear feet of glass





Stated square footages and dimensions are measured to the exterior valls and the control description and definition of the "Unit" set forth in the Declaration (which generally only includes the interior airspace between the perimeter walls and excludes all interior structural components and other common elements). This method is generally used in sales materials and is provided to allow a prospective buyer to compare the Units with units in other comdominium projects that utilize the same method. For your effect the same method. For your effect the same method. For your effect the same method, and the control description and definition of the "Unit" set orth in the Declaration. Weasurements of rooms set forth on this floor plan are generally taken at the farthest points of each given room (saif the room were a perfect rectangle), without regard for any cutouts or variations. Accordingly, the rade of the excludes all dimensions are estimates which will vary with actual construction, and all floor plans, specifications and other development, and will not necessarily accurately reflect the final plans and specifications for the development.





OCEAN

0' 4' 8' 16'

## THE TOWER

#### FLOOR EIGHT RESIDENCE B

Three Bedrooms Three Bathrooms Powder Room

## INTERIOR

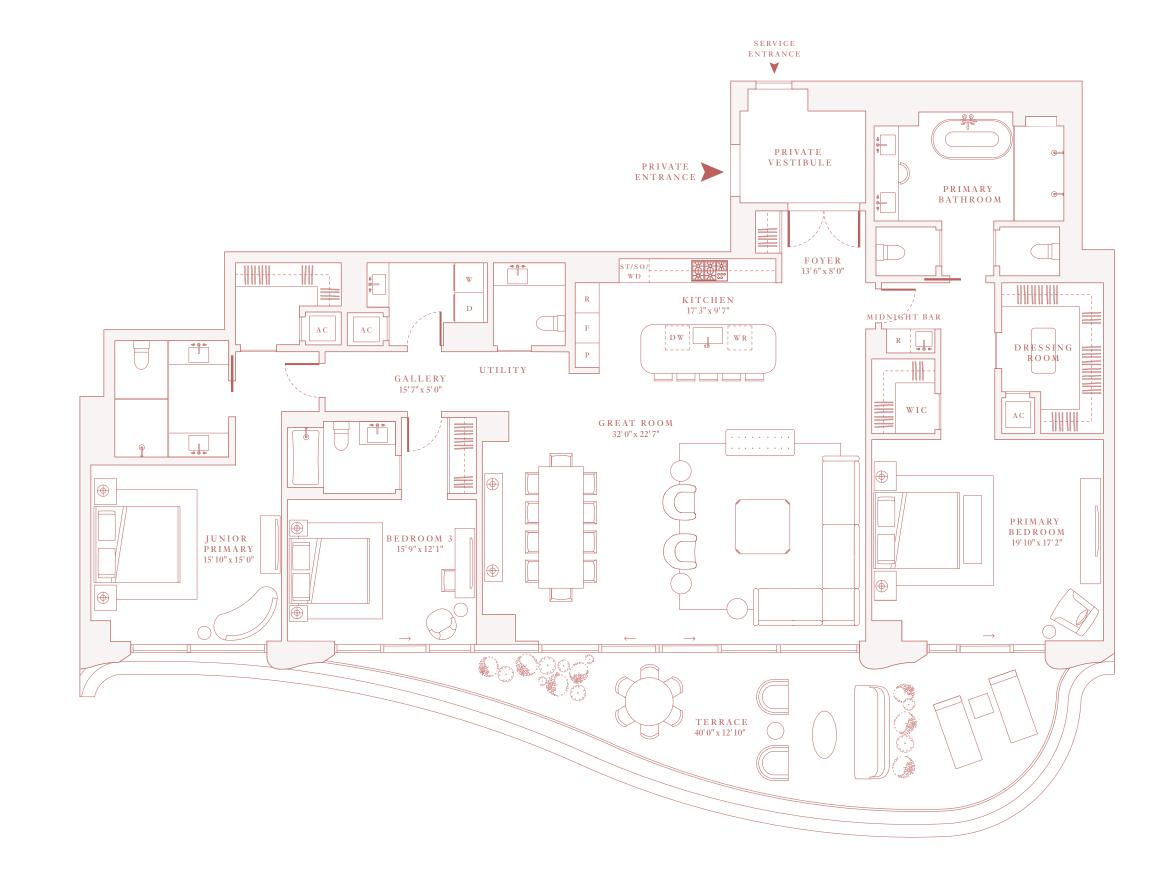
3,197 square feet 297 square meters

#### EXTERIOR

522 square feet55 square meters

## TOTAL

3,719 square feet352 square meters63'-11" linear feet of glass



Stated square footages and dimensions are measured to the exterior boundaries of the exterior walks and the centerline of interior demising walks and in fact vary from the square footage and dimensions that would be determined by using the description and definition of the "Unit" set forth in the Declaration (which generally only includes the interior airspace between the perimeter walks and excludes all interior structural components and other common elements). This method is generally used in sales materials and is provided to allow a prospective buyer to compare the function of the "Unit" set forth in the Declaration (which generally only includes the interior airspace between the perimeter walks and excludes all interior structural components and other common elements). This method is generally used in sales materials and is provided to allow a prospective buyer to compare the function (as if the communities) is description and definition. Measurements of roms set to on this floor plan are generally taken at the farthest points of each given room were a perfect rectangle), without regard for any cutous or variations. Accordingly, the area of the active function (as if the community by multiplying the stated length and width. All dimensions are estimates which will vary with actual construction, and all floor plans, specifications and other development plans are subject to change and will not necessarily accurately reflect the final plans and specifications for the development.







OCEAN

0' 4' 8' 16'

## THE TOWER

#### FLOOR NINE RESIDENCE A

Five Bedrooms Six Bathrooms Powder Room Staff Room

## INTERIOR

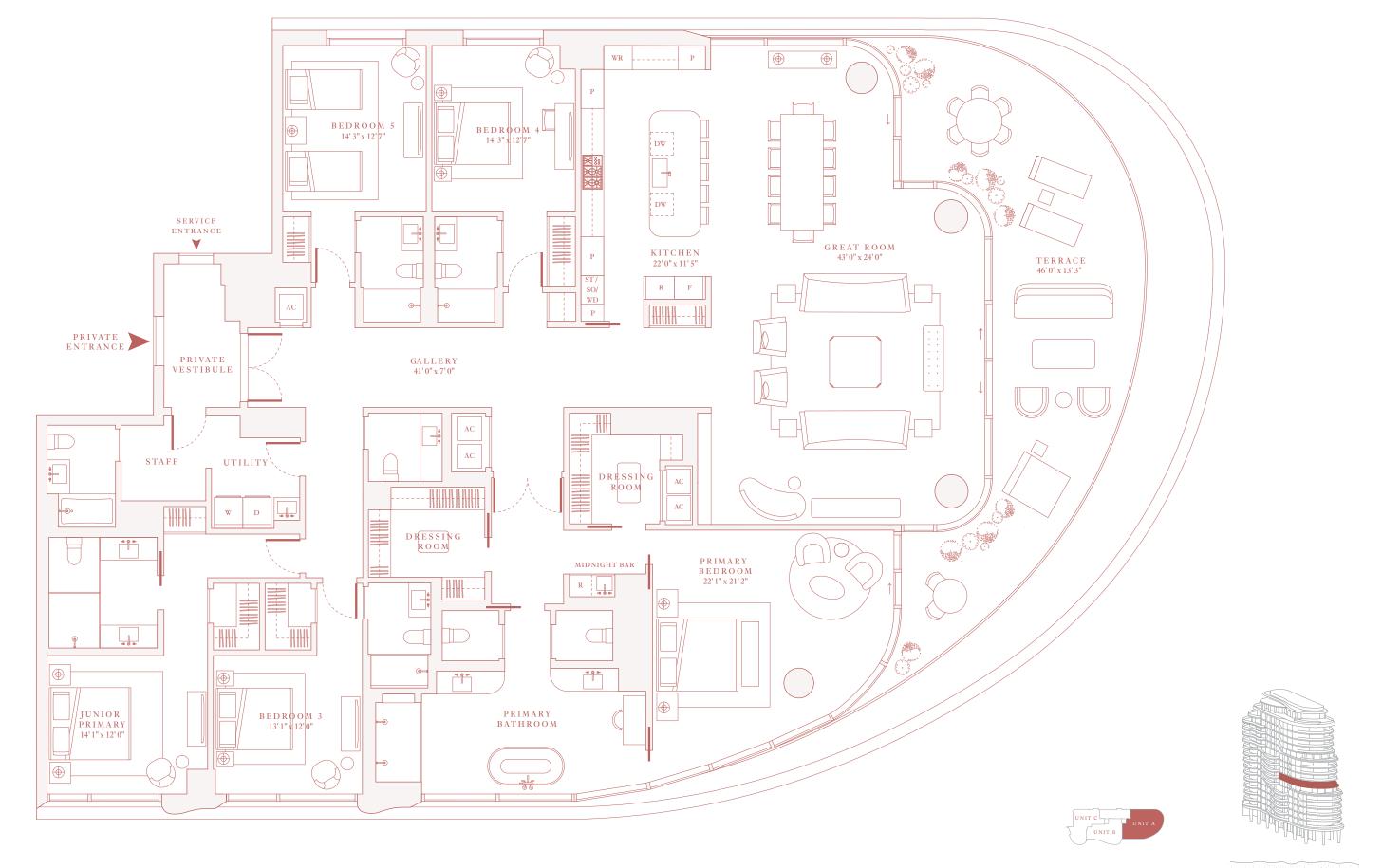
4,693 square feet 436 square meters

### EXTERIOR

649 square feet 60 square meters

## TOTAL

5,342 square feet 496 square meters 161'-1" linear feet of glass





Stated square footages and dimensions are measured to the exterior boundaries of the exterior walls and the centerline of interior demising walls and in fact vary from the square footage and dimensions that would be determined by using the description and definition of between the perimeter walls and excludes all interior structural components and other common elements). This method is generally used in sales materials and is provided to allow a prospective buyer to compare the Units in other condominium projects that u with these defined unit boundaries is described on Exchibit 3 to the Declaration. Measurements of rooms set forth on this floor plan are generally taken at the farthest points of each given room (as if the room were a perfect terctangle), without regard for any cutouts or vari obtained by multiplying the stated length and width. All dimensions are estimates which will vary with actual construction, and all floor plans, specifications and other development plans are subject to change and will not necessarily accurately reflect the final plans a

OCEAN

Unit's set forth in the Declaration (which generally only includes the interior airspace the same method. For your reference, the area of the Unit, determined in accordance as. Accordingly, the area of the actual room will typically be smaller than the product pecifications for the development. 0' 4' 8' 16'

## THE TOWER

#### FLOOR ELEVEN RESIDENCE C

Three Bedrooms Three Bathrooms Powder Room

## INTERIOR

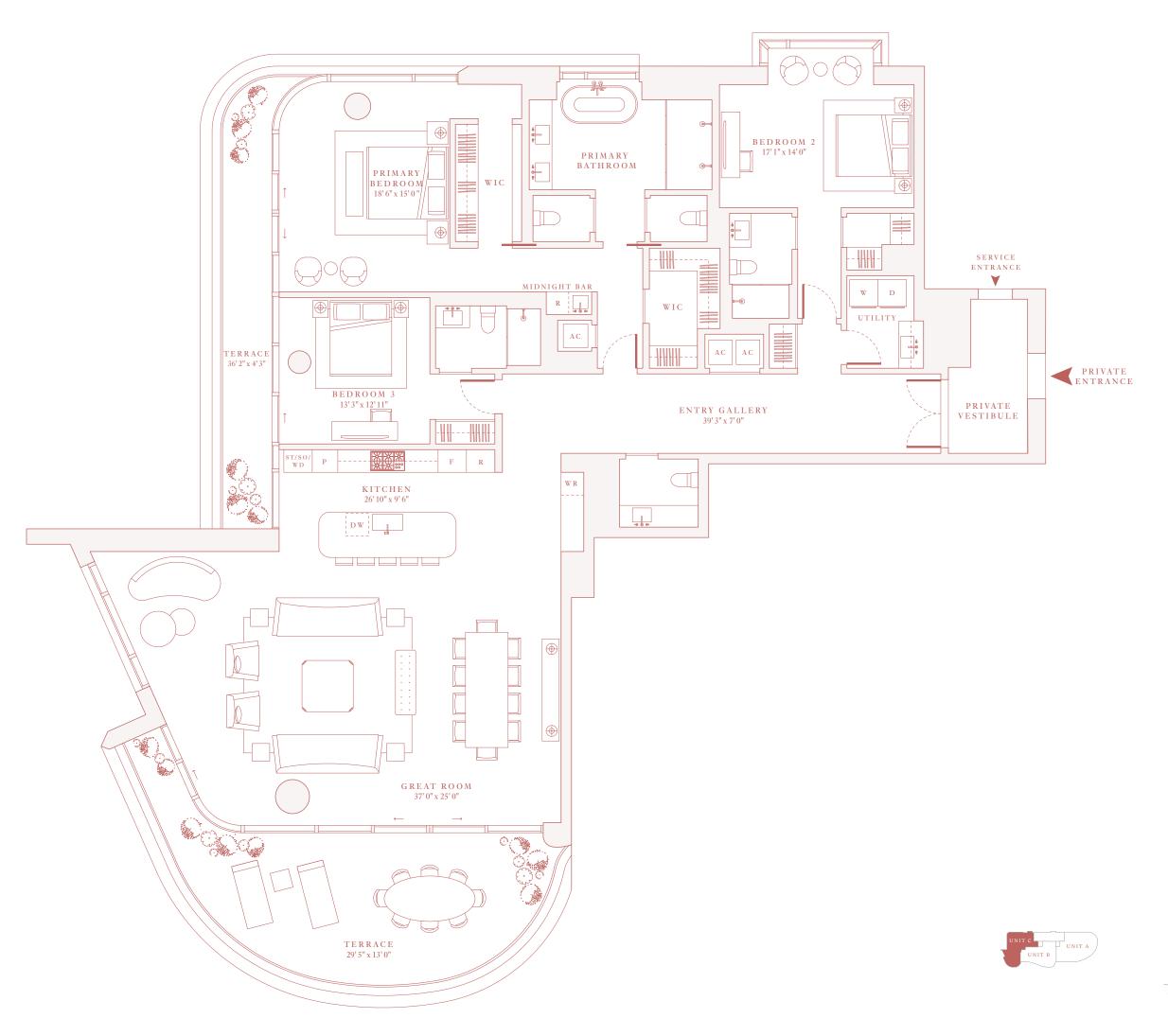
3,426 square feet 318 square meters

## EXTERIOR

395 square feet37 square meters

## TOTAL

3,821 square feet 355 square meters 129'-9" linear feet of glass





Stated square footages and dimensions are measured to the exterior boundaries of the exterior walls and the centerline of interior demisting walls and in fact vary from the square footage and dimensions that would be determined by using the description and detinition of between the perimeter walls and excludes all interior structural components and other common elements). This method is generally used in sales materials and is provided to allow a prospective buyer to compare the Units with units in other condominum projects that with these defined unit boundaries is described on Exhibit 2 to the Declaration. Measurements of rooms set forth on this floor plan are generally taken at the farthest points of each given room (as if the room were a perfect rectangle), without regard for any cutouts or va obtained by multiplying the stated length and width. All dimensions are estimates which will vary with actual construction, and all floor plans, specifications and other development plans are subject to change and will not necessarily accurately reflect the final plans.



OCEAN

Unit's set forth in the Declaration (which generally only includes the interior airspace the same method. For your reference, the area of the Unit, determined in accordance is. Accordingly, the area of the actual room will typically be smaller than the product secifications for the development. 0' 4' 8' 16'

## THE TOWER

#### FLOOR TWELVE RESIDENCE A

Five Bedrooms Six Bathrooms Powder Room Staff Room

### INTERIOR

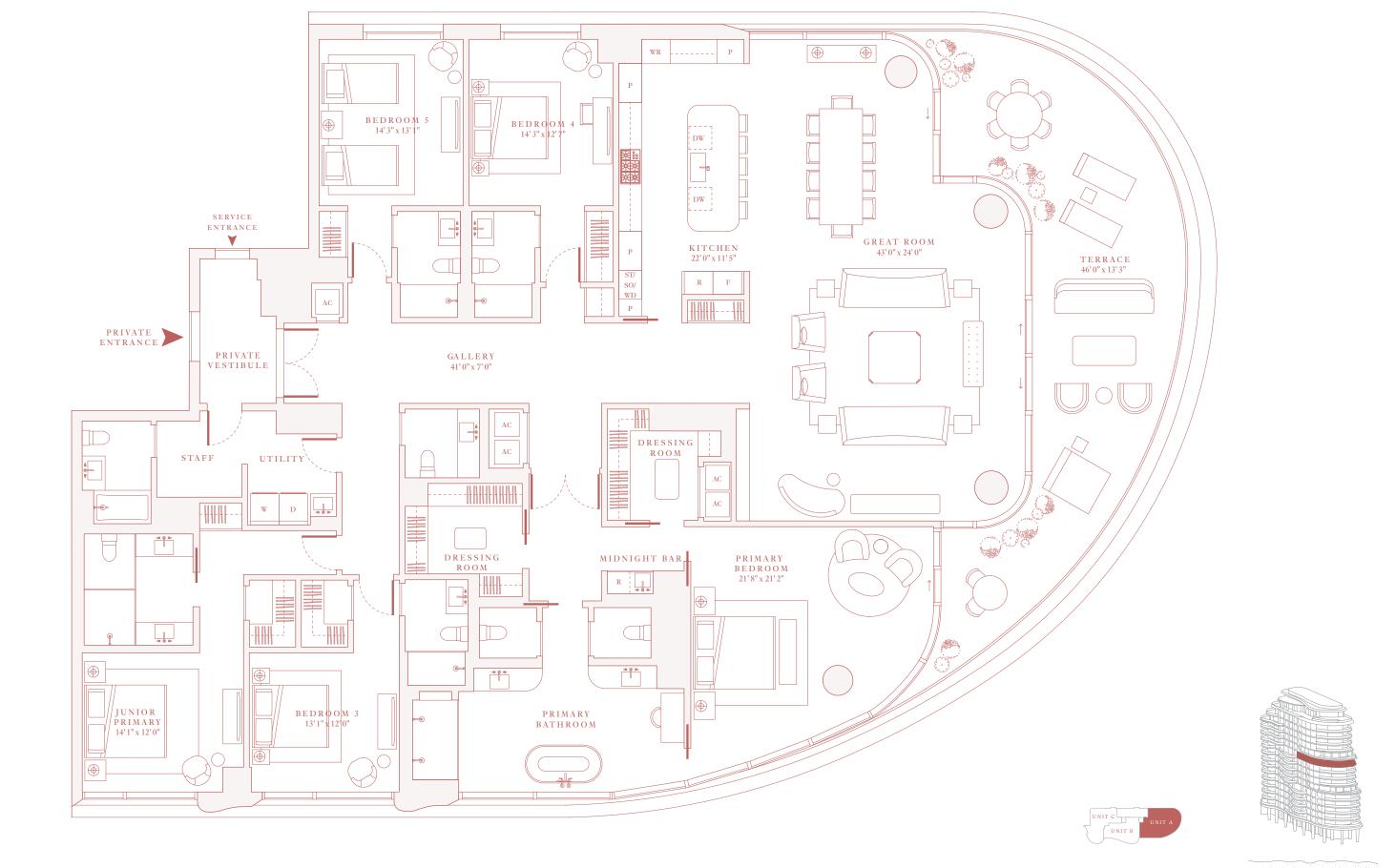
4,693 square feet 436 square meters

#### EXTERIOR

649 square feet 60 square meters

## TOTAL

5,342 square feet 496 square meters 161'-1" linear feet of glass





Stated square footages and dimensions are measured to the exterior boundaries of the exterior walls and the centerline of interior demising walls and in fact vary from the square footage and dimensions that would be determined by using the description and definition of between the perimeter walls and excludes all interior structural components and other common elements). This method is generally used in sales materials and is provided to allow a prospective buyer to compare the Units with units in other condominium projects that u with these defined unit boundaries is described on Exhibit 3 to the Declaration. Measurements of rooms set forth on this floor plan are generally taken at the farthest points of each given room (as if the room were a perfect rectangle), without regard for any cutouts or vari obtained by multiplying the stated length and width. All dimensions are estimates which will vary with actual construction, and all floor plans, specifications and other development plans are subject to change and will not necessarily accurately reflect the final plans are generally taken.

OCEAN

Unit" set forth in the Declaration (which generally only includes the interior airspace the same method. For your reference, the area of the Unit, determined in accordance ns. Accordingly, the area of the actual room will typically be smaller than the product pecifications for the development. 0' 4' 8' 16'

## THE TOWER

#### FLOOR TWELVE RESIDENCE C

Three Bedrooms Three Bathrooms Powder Room

## INTERIOR

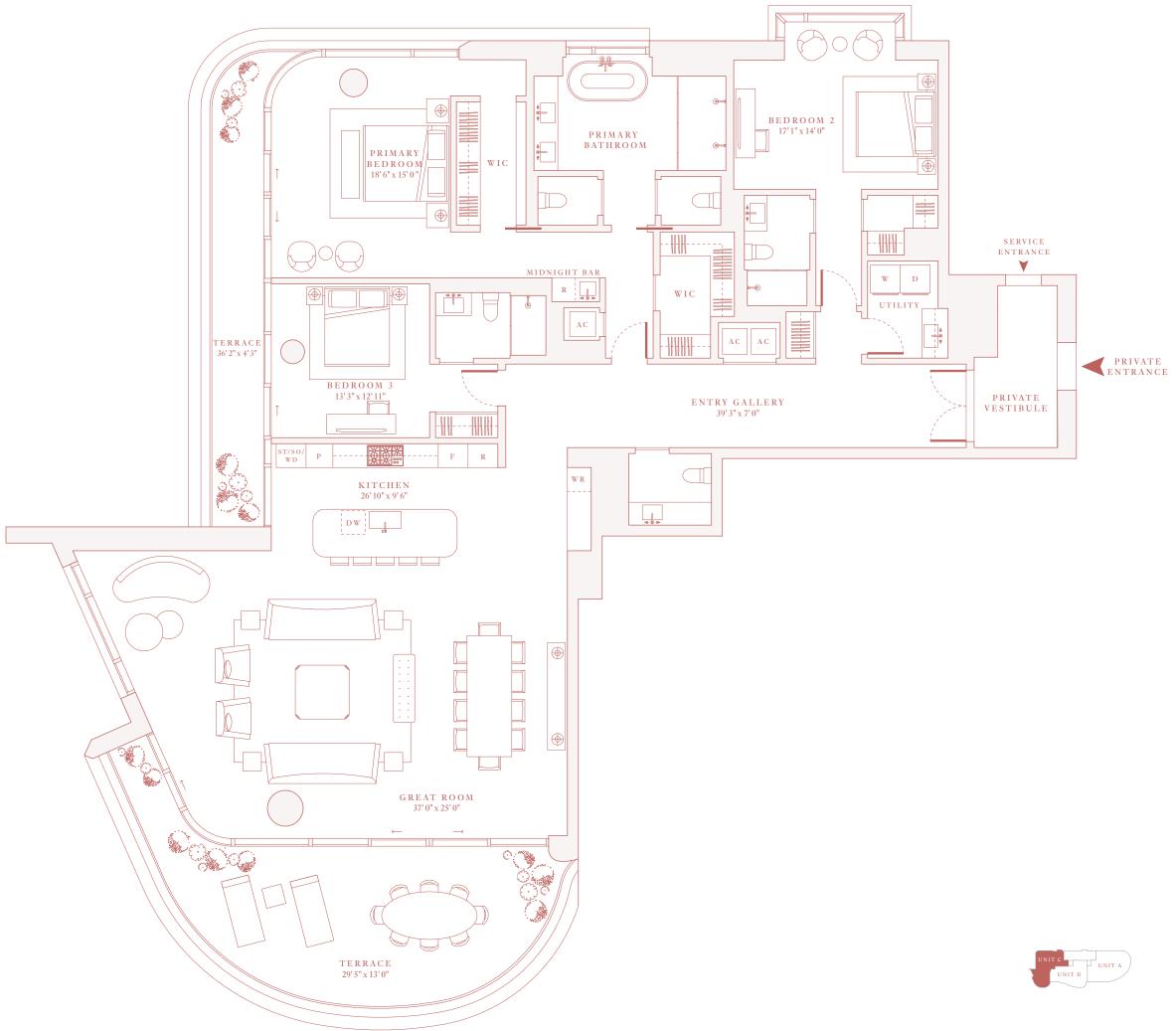
3,426 square feet 318 square meters

## EXTERIOR

395 square feet 37 square meters

## TOTAL

3,821 square feet 355 square meters 129'-9" linear feet of glass





OCEAN

8' 0' 16 4'

N  $\bigcirc$